



BUSINESS ACCELERATION FOR YOUTH PROJECT Acceleration Program

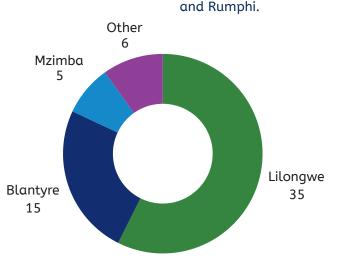
Key Deliverable 1

SMEs receive bespoke technical assistance addressing their specific business needs.

Progress

Undergoing technical assistance to date.

SME location per district with other representing Chikwawa, Nkhotakota, Mchinji, Thyolo and Rumphi.




Key Deliverable 3

SMEs provided with matching grants of up to USD75,000 each.

Progress

Grants ranging from USD40,000-USD75,000 awarded as of November 2024.

34% Female 66% Male



The percentages represent a demographic breakdown for ownership of participating firms.

Key Deliverable 2

SMEs to be provided with technical assistance grants of USD10,000 each.

Progress

Technical Grants

Awarded.



46 technical assistance grants, **1** matching grant disbursed.

Total value of grants: USD**495,500** Disbursed as of November 2024.

Project Notable Points

- 1. The program received over 5,000 applications for incubation and acceleration support from firms.
- Networking amongst participants has allowed new business linkages to be established.
- Resulting from our assistance, participating firms have been able to successfully apply to other programs and raise USD 490,000 in additional financing.

Key Deliverable 4

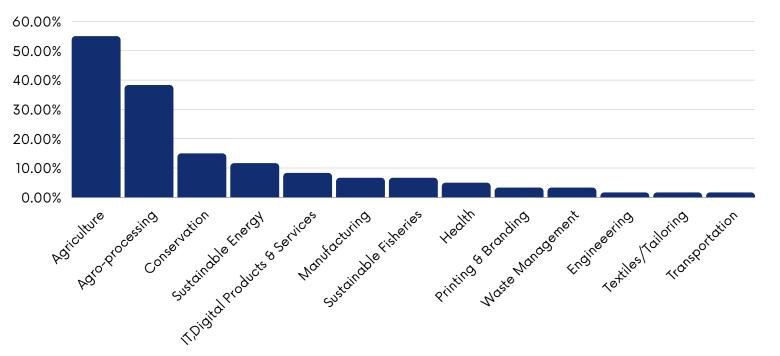
Of total implementation budget to be delivered through Malawian firms.

Progress

40%

Of the budget to date channeled to Malawian Business Development Services providers delivering acceleration and Investment support.

Distribution of SMEs by Industrial sector



Incubation Program

Key Deliverable 1 Youth and women-led startups supported to improve their business management and entrepreneurship skills through business incubation training. **Progress**

Startups supported to date

across nine target districts.

395 new jobs created

32% Female 68% Male

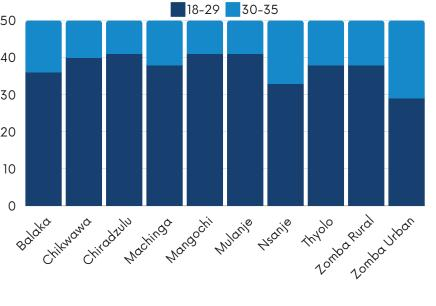
Key Deliverable 3

Startups provided with grants amounting to USD 2,500 each.

Progress

200 StartUps awarded grants valued at USD 2,500 each.

Distribution of incubates by age and district



57% Male 43% Female The percentages represent a demographic

breakdown of the incubates.

Key Deliverable 2

50º/o Increase in jobs created from the time the incubates joined the Incubation program.

Progress

1760/0 Increase from baseline.



159 grants worth USD**254,690** Disbursed as of November 2024.

Key Deliverable 4

Of total implementation to be delivered through Malawian firms.

Progress

40º/o

Business Development Service providers delivering incubation.

Distribution of Incubation grant awardees by Industrial sector

